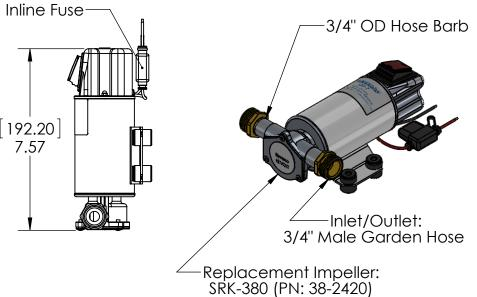
# Part #: 33-2300-01-1-2-1 ON/OFF/REVERSE 5.29 ້Ø.21 [38.10] 1.50 60.01 2.36 [14.61] .58 [60.68] 20.32 2.39 .80 [88.89] 3.50 [10.00] [0001]

# All Dimensions for Reference Only Secondary Dimensions in Millimeter



NAME

DRAWN

DATE

7/8/2016

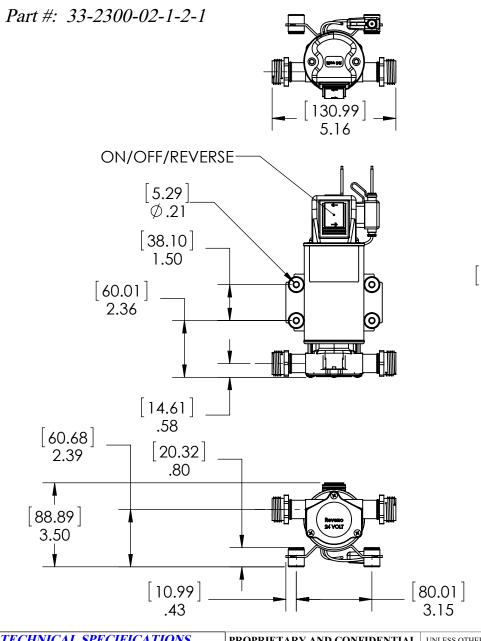
### Standard Fitting:

• 3/4" Male Garden Horse

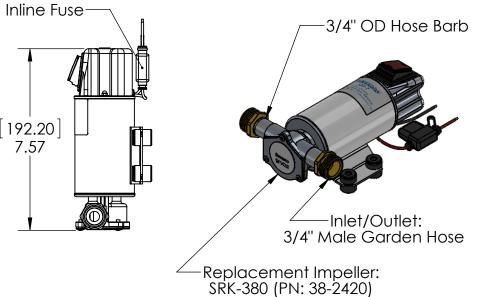
**REVERSO PUMPS** 

• 3/4" OD Hose Barb

.43		3.15	CHECKED	JC	7/27/2016	TITLE:	0 D	-7-12 12Volt	<b>D</b>	
			ENG APPR.							
TECHNICAL SPECIFICATIONS	PROPRIETARY AND CONFIDENTIAL	UNLESS OTHERWISE SPECIFIED:	MFG APPR.			Transfer Impeller - 3/4" MO				
Port Size - 3/4" MGH	THE DECOMA TWO VICENTARIES DATE:	DIA (ENGLONG A DE DA DICHEG	Q.A.					x 3/8" MBS	PP	
Weight - 4 lb.	THE INFORMATION CONTAINED IN THIS DRAWING IS THE SOLE PROPERTY OF	DIMENSIONS ARE IN INCHES TOLERANCES:	COMMENTS:			SIZE DWG NO.				REV
Power - 12 VDC	REVERSO PUMPS ANY REPRODUCTION IN PART OR AS A WHOLE WITHOUT THE WRITTEN	FRACTIONAL±1/64 ANGULAR: MACH± BEND±0.2				A		 DP-7-ER-071	6	A
Fuse - 10amp 12Volt	PERMISSION OF REVERSO PUMPS	TWO PLACE DECIMAL ±.01 THREE PLACE DECIMAL ±.005				1 1	,	JI / LIC 0/I		
w Rate - 7.4 GPM IS PROHIBITED.		DO NOT SCALE DRAWING				SCALE: 1:4 WE		WEIGHT:	SHEET 3 OF 12	



# All Dimensions for Reference Only Secondary Dimensions in Millimeter



NAME

DRAWN

DATE

7/8/2016

### Standard Fitting:

• 3/4" Male Garden Horse

**REVERSO PUMPS** 

• 3/4" OD Hose Barb

.43	<b>──</b>	3.15	CHECKED	JC	7/27/2016	TITLE:	0 D	7 24 2417 1	<b>D</b>	
		0110	ENG APPR.					-7-24 24Volt		
TECHNICAL SPECIFICATIONS	PROPRIETARY AND CONFIDENTIAL	UNLESS OTHERWISE SPECIFIED:	MFG APPR.			Transfer Impeller - 3/4" Mo				
Port Size - 3/4" MGH	THE RESPUESTIGHT CONTAINED IN THE	DIMENSIONS ARE BURISHES	Q.A.					x 3/8" MBS	PP	
Weight - 4 lb.	THE INFORMATION CONTAINED IN THIS DRAWING IS THE SOLE PROPERTY OF REVERSO PUMPS	DIMENSIONS ARE IN INCHES TOLERANCES:	COMMENTS:			SIZE	SIZE DWG. NO.			REV
Power - 24VDC	ANY REPRODUCTION IN PART OR AS A WHOLE WITHOUT THE WRITTEN	FRACTIONAL ± 1/64 ANGULAR: MACH ± BEND ± 0.2				<b>A</b> OP-7-ER-07		6	A	
Fuse - 7.5amp 24Volt	PERMISSION OF REVERSO PUMPS	TWO PLACE DECIMAL ±.01 THREE PLACE DECIMAL ±.005								
Flow Rate - 7.4 GPM IS PROHIBITED.		DO NOT SCALE DRAWING				SCALE: 1:4		WEIGHT:	SHE	EET 9 OF 12