## RAY-LINE

### Model 14780-0001



#### QUARTZ FLOODLIGHT FEATURES

- Rugged housing of heavy duty die-cast aluminum.
- Reflector has superior anodic finish with diffused finish to provide wide beam spreads.
- Silicone gaskets weatherproof all critical points.
- · Corrosion resistant hardware used on all exposed surfaces.
- Metal clad, spring-loaded porcelain sockets are protected by end reflectors from heat.
- Factory prewired with silicone glass braided wires extending 6" from stem.
- Aiming bars located on both sides of housing and 1/2" stem mounting arm complete with 180° aiming sector and repositioning stop.

#### STANDARD MODELS

Model Numbers	Voltage	Wattage	
14780-0001	12, 24, 32 Vdc, 115 Vac	500	

#### INSTALLATION AND AIMING

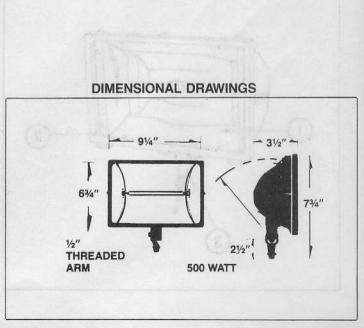
WARNING: LIGHT HOUSING GETS HOT DURING OPERATION. DO NOT MOUNT WITHIN TWO INCHES OF COMBUSTIBLE MATERIALS. FIRE MAY RESULT.

- Bring socket leads thru swivel arm and make connections in junction box.
- Rotate in horizontal plane to desired area to be illuminated. Secure in position with lock-nut.
- 3. Set vertical aiming angle by loosening bolt and set screw.
- 4. Using aiming index align indicator on fin with desired angular setting, and tighten.

Quartz-iodine bulb manufacturers recommend operation within 4° of horizontal from end to end.

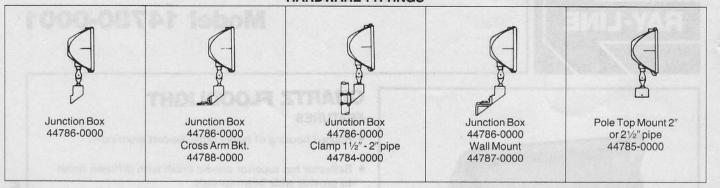
WARNING: LIGHT HOUSING GETS HOT DURING OPERATION. DO NOT TOUCH DURING OR IMMEDIATELY AFTER OPERATION. BURNS MAY RESULT.

NOTICE: Use a clean cloth, gloves, or hold by the ceramic socket ends when handling the bulb.



# Model 14780-0001

#### HARDWARE FITTINGS



#### **REPLACEMENT BULBS**

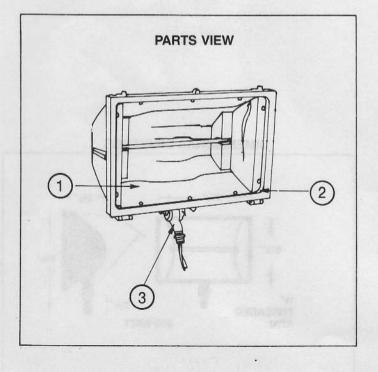
Model Number	Voltage	Watt	Model Number	Voltage	Watt
43950-0000	12 dc	150	44820-0000	115 ac	500
43950-0010	24 dc	250			
43950-0020	32 dc	300			

Fachtry premined with silvooranging braided when infends

#### PARTS LIST

Кеу	Part Description	500 Watt 14780-0001*
1	Lens Standard	44832-1001
2	Lens Gasket	44834-1001
3	Lower Swivel Bracket	44836-1001
4	Lens Clip (not shown)	44838-1001

\* When ordering parts for deleted model 14780-0000 (prior to 1983), drop 1001 and use 1000.



SERVICING. Use mild soap or household type detergent on reflector surface.

DO NOT USE ACID OR CAUSTIC CLEANERS.

THE PRODUCT DESCRIBED HEREIN IS SUBJECT TO THE JABSCO<sup>®</sup> ONE YEAR LIMITED WARRANTY, WHICH IS AVAILABLE FOR YOUR INSPECTION UPON REQUEST.



La La La ITT Fluid Technology Corporation 1485 Dale Way, P.O. Box 2158, Costa Mesa, Ca 92628-2158 Tel: (714) 545-8251; Fax: (714) 957-0609 Bingley Road, Hoddesdon, Hertfordshire EN11 OBU, England Tel: 0992-467191; Tlx: 26351 G; Fax: 0992-467132

© Copyright 1992, ITT Corporation

Printed in U.S.A.

All Rights Reserved

Form: 43000-0191

Rev. 10/92