

Models 44410-1000 44410-2000 44410-1010

# WATER PRESSURE REGULATORS

#### **FEATURES**

- Reduces unregulated city water pressures that can run as high as 100 psi down to a safe 35 psi—automatically.
- Features built-in backflow preventer. Complies with Federal and State requirements on campers with water service hookup.
- Built-in port strainer is easily cleanable.
- · Solid brass hose connection.



Models 44410-1000, 44410-2000, 44410-1010

#### **SPECIFICATIONS**

Maximum Inlet Pressure: 100 psi

**Discharge Pressure:** 35 psi (approx.)

**Inlet Connection:** 3/4" Brass Female Garden

Hose Fitting

**Discharge Connection:** 1/2" Female NPT – Flush

mount models

3/4" Male Garden Hose Connection – inline model

Materials: Acetal Copolymer and

A.B.S. Plastics, Brass

Connector

Model	Туре	Intake Port	Discharge Port	Wt/Pc Oz (kg)
44410-1000 44410-1010 44410-2000	Flush In-Line Flush	3/4" GHT	1/2" MPT 3/4" GHT 1/2" MPT	6(0,2)

### **APPLICATIONS**

Most boat or RV water systems can't take the unregulated high pressures found in most campgrounds or marine hookups. Hoses slip off connections; seals and fittings leak. That's why you need a Jabsco City Water Regulator — to keep pressure down to a safe 35 psi. It's inexpensive protection against expensive high pressure pump damage.

The Jabsco Regulator also prevents backflow (as required by State and Federal regulations) and it keeps grit out of your water with an easy-to-clean stainless steel strainer.

Models 44410-1000, -2000 are permanently installed flush mount wall models that double as city water entries. Model 44410-1010 is a portable in-line version with male and female garden hose connections that simply threads between your existing water entry and garden hose hookup.

Both models are made of tough F.D.A. listed plastics, safe for drinking water. And, when used properly, both are inexpensive insurance against high pressure damage.

## MODELS 44410-1000, -2000

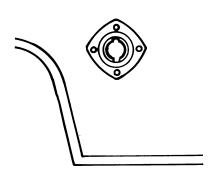
## Permanent City Water Regulator/City Water Entry

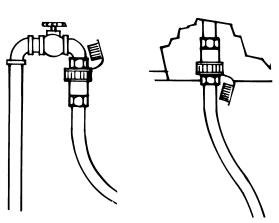
Flush mounts in vehicle wall. Easily replaces obsolete city water entries.

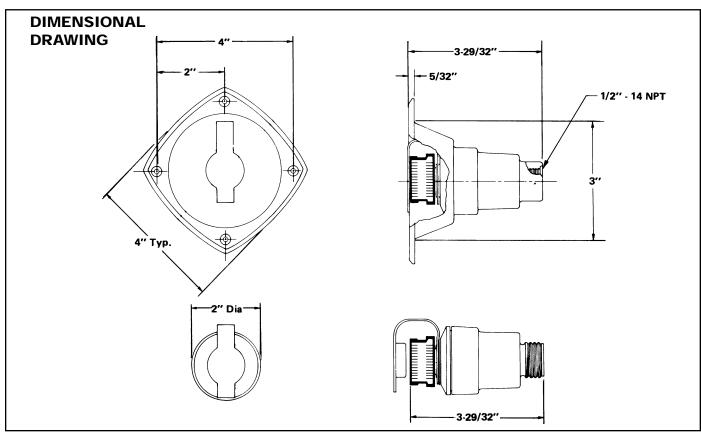
#### **MODELS 44410-1010**

## City Water Regulator for Temporary or Permanent Mounting

Simply threads between city water hookup hose and faucet for temporary mounting or threads into existing water entry of either wall mount or under-chassis types.







## Jabsco



U.S.A. 1485 Dale Way, P.O. Box 2158 Costa Mesa, CA 92628-2158 Tel: (714) 545-8251 Fax: (714) 957-0609

UNITED KINGDOM Jabsco Bingley Road, Hoddesdon Hertfordshire EN11 OBU Tel: +44 (0) 1992 450145

Fax: +44 (0) 1992 467132

CANADA Fluid Products Canada 55 Royal Road Guelph, Ontario N1H 1T1 Tel: (519) 821 -1900 Fax: (519) 821-2569

JAPAN

**GERMANY** Jabsco GmbH Oststrasse 28 22844 Norderstedt Tel: +49-40-53 53 73 -0 Fax: +49-40-53 53 73 -11

NHK Jabsco Company Ltd. 3-21-10, Shin-Yokohama Kohoku-Ku, Yokohama, 222 Tel: 045-4758906 Fax: 045-475-8908

THE PRODUCTS DESCRIBED HEREIN ARE SUBJECT TO THE JABSCO ONE YEAR LIMITED WARRANTY, WHICH IS AVAILABLE FOR YOUR

INSPECTION UPON REQUEST.