

# MODELS 36760-0115 FLANGEMOUNT 36760-0220 FLANGEMOUNT 36770-0115 FLEXMOUNT 36770-0220 FLEXMOUNT

a **xylem** brand

# CONTINUOUS DUTY 4" BLOWER • 115 VOLT AC, 60 Hz

• 220 VOLT AC, 50 Hz

# FEATURES

- Extended Life Induction Motor
- Tough Reinforced Thermoset Plastic Housing
- Continuous-Duty Motor with
  Thermal Overload Protection
- · Flangemount Mounts to any Flat Surface
- Flexmount Universal Bracket Permits Outlet to Face any Direction
- Slip-on Inlet Ducting Connection
- Efficient High Volume Air Flow
- Low Current Draw



Explosion hazard. Motor can spark. Explosion & death can occur. Do not use where flammable vapors are present.

· Corrosion-Resistant Materials Throughout

### APPLICATION

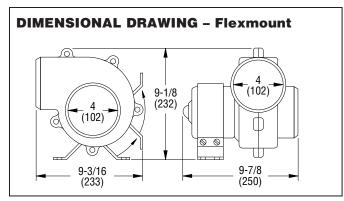
The Jabsco AC blowers are ideal for ventilating equipment areas. They may also be used for engine room ventilation on vessels with **diesel powered engines only**. THIS BLOWER IS NOT IGNITION PROTECTED. DO NOT USE TO EXHAUST FLAMMABLE VAPORS SUCH AS GASOLINE FUMES OR MOUNT IN AN AREA WHICH MAY CONTAIN FLAMMABLE

# **FLEXMOUNT INSTALLATION**

Mount blower on flat bulkhead surface in highest part of compartment free from spray or deck wash. Blower may be rotated in mounting bracket to facilitate the shortest route of ducting.

#### **SPECIFICATIONS - Flexmount**

Model	Air Flow	Voltage	Amps		Weight Ib (kg)
36770-0115		115 AC	1.5	2A	9 (4.1)
	(7.0 m <sup>3</sup> /min)	60Hz		AGC	
36770-0220	200 CFM	220 AC	.35	.5A	9 (4.1)





# WIRING

All wiring should be done by a qualified electrician and conform with regulations. A minimum of 16 gauge THW wire should be used for lengths of up to 50 feet from the power source. A separate ground wire should be secured to the grounding wire attached to the motor case and connected to a common ground. A switch of minimum 2 Amp rating may also be installed in the hot electrical lead (between breaker and blower) to control blower operation. The neutral conductor should be connected directly from the neutral buss to the blower motor.

#### WIRE COLOR CODE

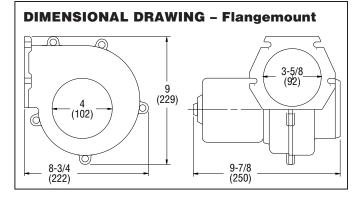
Models	Ground	Common	Line
	(earth)	(neutral)	(positive)
115 Volt	Green	White	Black

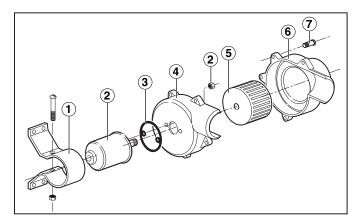
# FLANGEMOUNT INSTALLATION

The blower housing flange should be mounted on a flat bulkhead surface. Selection of a dry cool location will prolong motor life. When location is selected, cut a 3-5/8" hole through bulkhead to align with discharge port of blower. Secure discharge port flange to bulkhead using #10 screws and flat washers. Tighten screws evenly to avoid flange damage.

#### **SPECIFICATIONS - Flangemount**

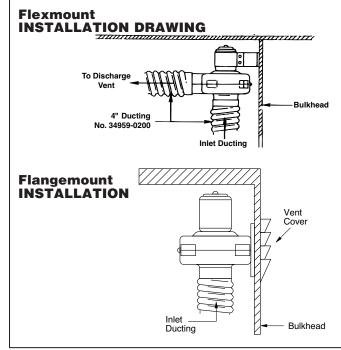
<u></u>						
Model	Air Flow	Voltage	Amps		Weight Ib (kg)	
36760-0115	250 CFM (7.0 m <sup>3</sup> /min)	115 AC 60Hz	1.5	2A AGC	8 (3.6)	
36760-0220	200 CFM	220 AC	.35	.5A	8 (3.6)	





#### **PARTS LIST – Flexmount**

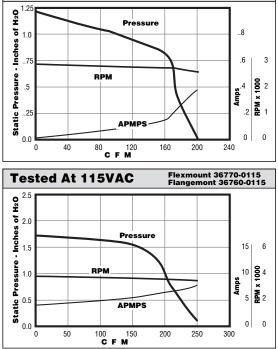
Key	Description	Qty.	Part Number
1	Bracket Assembly (includes screw & nut)	1	35595-1000
2	Motor Kit 115 VAC	1	18753-0607
	Motor Kit 220 VAC (includes mounting nuts)		18753-0625
3	Gasket	1	
4	Blower Housing	1	35645-0000
5	Blower Wheel	1	35714-0000
6	Blower Housing	1	35644-0000
7	Screw 8 x 5/8 SS Self Tapping Pan Head	5	35508-0000



THE PRODUCTS DESCRIBED HEREIN ARE SUBJECT TO THE JABSCO ONE YEAR LIMITED WARRANTY, WHICH IS AVAILABLE FOR YOUR INSPECTION UPON REQUEST. 

#### www.xylemflowcontrol.com

Ke	ey Des	scription	Q	ty.	Numb	er
1	Motor	Kit 115 VAC Kit 220 VAC les mounting r	nuts)	1	18753-0 18753-0	
2	Gaske	t		1		
3	Blower	r Housing		1	35706-0	0000
4	Blower	r Wheel		1	35714-0	0000
5	Blower	r Housing		1	35705-0	0000
6		8 x 5/8 SS Se Ig Pan Head	elf	5	35508-0	0000
	Tested	At 220VAC		int 36770 iont 3670		
	o <sup>1.25</sup>					



Maximum Static Pressure - 1.7 in. H<sub>2</sub>0 (115 VAC) 1.2 in. H<sub>2</sub>0 (220 VAC)

Jabsco, 100 Cummings Center, Ste. 535-N, Beverly, MA 01915 Tel: +1 978 281 0440 Fax: +1 978 283 2619 
 Jabsco, Bingley Road, Hoddesdon, Hertfordshire, EN11 0BU

 Tel: +44 (0) 1992 450 145
 Fax: +44 (0) 1992 467 132
 NHK Jabsco Co Ltd, 3-21-10, Shin - Yokohama Kohoku-ku, Yokohama 222 Tel: +81 (0) 45 475 8906 Fax: +81 (0) 45 475 8908 Jabsco GmbH, Oststraße 28, 22844 Norderstedt Tel: +49 (0) 40 53 53 73 0 Fax: +49 (0) 49 53 53 73 11 Jabsco Italia, s.r.l., Via Tommaseo, 6, 20059 Vimercate, Milano Tel: +39 039 685 2323 Fax: +39 039 666 307

USA UΚ ΙΔΡΔΝ GERMANY a xylem brand ITALY

# (4) 3 (2) 1

Part

 $(\mathbf{1})$ 

# **PARTS LIST – Flangemount** Description

Jabsco is a trademark of Xylem Inc. or one of its subsidiaries.  $\textcircled{\mbox{ }}$  2012 Xylem, Inc. 43000-0672 Rev B 10/2012