

a xylem brand

SELF-PRIMING PUMP

FEATURES

Body:	Bronze
Impeller:	Jabsco Neoprene or Nitrile Compound
Seal:	Lip Туре
Motor:	115 Volt AC with Replaceable Brushes, Stainless Steel Shaft, 6' cord, three prong grounding plug
Ports:	3/8" Internal Pipe Thread
Height:	3-5/8"
Width:	4"
Length:	6-7/8"
Weight:	5 lb (2.3 kg)(approx.)

VARIATIONS AVAILABLE

- 12210-0001 Neoprene Impeller
- 12210-0003 Nitrile (oil resistant) Impeller

APPLICATIONS

INDUSTRIAL: Transferring liquids. Velocity-mixing. Pumping coolants. Pumping waste water to sewer. Cellar, yard and sump drainage. Cooling Heliarc welding equipment.

MARINE: Washing down decks and docks. Water for ship's service supply. Pumping out crank-case oil.

FARMING: Pumping water for stock, poultry houses, farmhouse. Pumping water from wells and cisterns. Pumping liquid ballast into tractor tires. Pumping water from flooded basements.

PLUMBING AND HOME EMERGENCY USE: Pumping out flooded basements, cesspools, sumps, etc. Draining water heaters and water closets. Draining laundry tubs



Explosion hazard. Do not use where flammable vapors are present. To do so can cause an explosion resulting in injury or death.

below sewer level. Removing water trapped between walls, draining inaccessible places when pipes break or leak. Draining fishing ponds and garden pools. Removing sludge, lyewater and other caustics from stopped up drains and sinks.

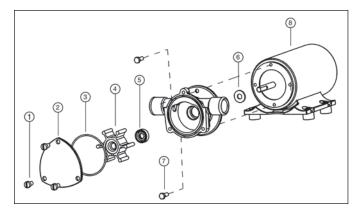
OPERATING INSTRUCTIONS



- INSTALLATION Pump may be mounted at any angle without loss of efficiency. Suggested mounting is horizontal or with pump head down. The inlet port is the right hand port when looking at the end cover.
- 2. DRIVE Direct.
- SELF-PRIMING Pump will produce a suction lift approaching 5 feet when dry and a lift up to 20 feet when primed. BE SURE SUCTION LINES ARE AIRTIGHT.
- RUNNING DRY Unit depends on liquid pumped for lubrication. DO NOT RUN DRY for more than 30 seconds. Lack of liquid will damage the impeller.
- NOTICE Do not pump solvents, thinners, highly concentrated or organic acids. If corrosive fluids must be handled consult Jabsco Chemical Resistance Table (available on request from ITT Jabsco). Pump life will be prolonged if pump is flushed with water after each use or after each work day.
- DUTY The "Handi-Puppy" is designed for intermittent duty in applications such as: transferring liquids; draining water heaters and water closets; pumping water from basements and other applications which require a few hours of continuous operation.
- TEMPERATURES Neoprene 45°F (7.2°C) to 180°F (82.2°C), Nitrile 50°F (10°C) to 180°F (82.2°C).
- 8. FREEZING WEATHER Drain unit by loosening end cover plate.

HEAD CAPACITY TABLE

PSI	FEET	GPM	
4.3	10	3.4	
8.7	20	3.2	
13.0	30	2.9	
17.4	40	2.0	



PARTS LIST

		PART	
KEY	DESCRIPTION	NUMBER	QTY.
1	Screw - End Cover	91002-0090	3
2	End Cover	29305-0100	1
3	O-ring (end cover)	92000-0760	1
4	Impeller - Neoprene	1414-0001-P	1
	Impeller - Nitrile	1414-0003-P	1
5	Seal	93000-0100	1
6	Slinger	6342-0000	1
7	Screw (body to motor)	98019-0020	1
8	Motor 12V	9195-0004	1
	Service Kit, Neoprene	90092-0007	

Service Kit, Nitrile90092-0004Pump Head only, Neoprene9040-1001Pump Head only, Nitrile9040-1003Brush Repair Kit with Caps42626-0001

DISASSEMBLY

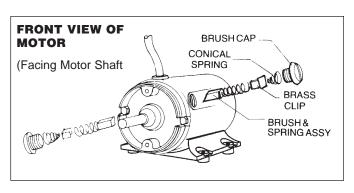
- 1. Remove end cover screws, end cover and gasket.
- 2. Withdraw impeller.

DISASSEMBLY (Cont.)

- 3. Loosen and remove two slotted hex screws which attach body to motor.
- 4. Tap body lightly between ports and remove body from motor.
- 5. Remove seal from body cavity.
- NOTE: Do not tamper with or disassemble motor.

ASSEMBLY

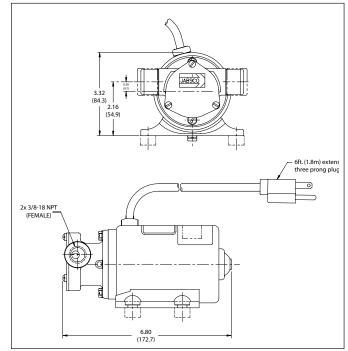
- 1. Lubricate seal. Install in cavity with open side of seal facing impeller.
- 2. Lubricate motor shaft and install body on motor.
- 3. Lubricate impeller bore and aligning flat in impeller with flat on motor shaft, install impeller.
- 4. Install gasket, end cover and screws.



BRUSH REPLACEMENT

Replacement brush kit includes 2 each brush and spring assemblies, brass clips, conical springs, and caps.

Remove old brush assemblies and replace in order shown above. Make sure curvature on end of brush is pointed in direction shown.



THE PRODUCTS DESCRIBED HEREIN ARE SUBJECT TO THE JABSCO ONE YEAR LIMITED WARRANTY, WHICH IS AVAILABLE FOR YOUR INSPECTION UPON REQUEST.



a xylem brand

Jabsco is a trademark of Xylem Inc. or one of its subsidiaries. © 2012 Xylem, Inc. 43000-0015 Rev B 10/2012

www.xylemflowcontrol.com