

# Hydra-Cell SIMPLY BUILT TO LAST

## **D-15/17 Series**



When we say "Simply Built to Last", we mean it! Wanner Engineering's Hydra-Cell pumps have proven their performance and reliability in some of the toughest industrial equipment and process applications.

- · Hot fluids
- Reclaim fluids
- Corrosive fluids
- Slurries
- Abrasives
- Liquid gases
- · Wettable powders
- Fertilizers

- · Cutting fluids
- · Viscous fluids
- · Ultrapure fluids
- Chemicals
- · Adhesives
- Coop colution
- Soap solutions
- Salt water
- Caustics
- · and many more...

*D-15 with Pump/Motor Adapter* 

## The workhorse of industry . . .

## The long-lasting industrial pump solution for high-pressure applications

The dependable, proven, sealless technology of Hydra-Cell pumps is now available in a new high-pressure design. This new design utilizes five diaphragms for a positive displacement delivery that is virtually pulse free. The Hydra-Cell Model D-15 is a horizontally mounted pump that is either direct-coupled or belt-driven to meet your unique needs. The vertically mounted D-17 model is ideal for direct mounting on top of fluid tanks where space is limited. Pump/motor adapters are available for easy motor mounting. Metric versions are also available.

### Hydra-Cell Advantages

- Sealless design
- Runs dry without damage
- Smooth, low pulse operation
- Hydraulicallybalanced, five diaphragm design
- Heavy-duty industrial construction
- Positive displacement
- · Self-priming
- · Low maintenance
- Low repair costs



D-17 with Pump/Motor Adapter

## Flows up to 13 gpm (50/min) Pressures to 2500 psi (172 bar)

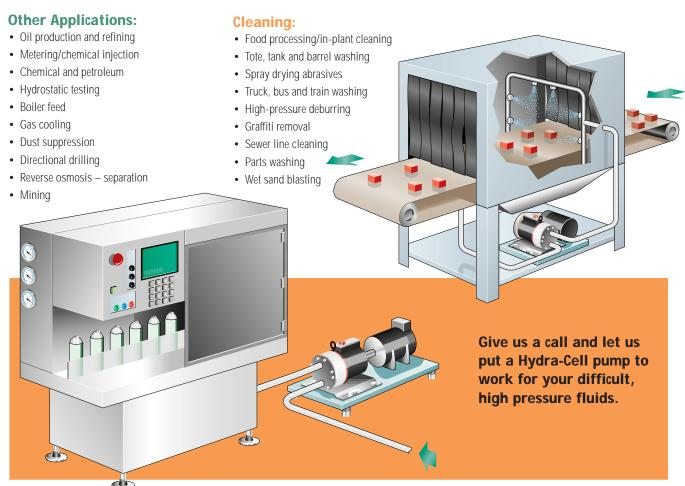
Durability, performance and simplicity of design makes Hydra-Cell® the optimum choice for the widest range of pump applications.



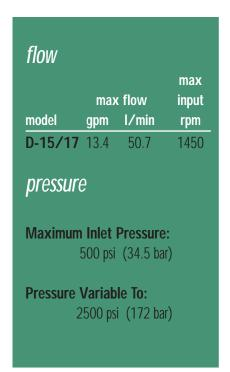
#### Manufacturing:

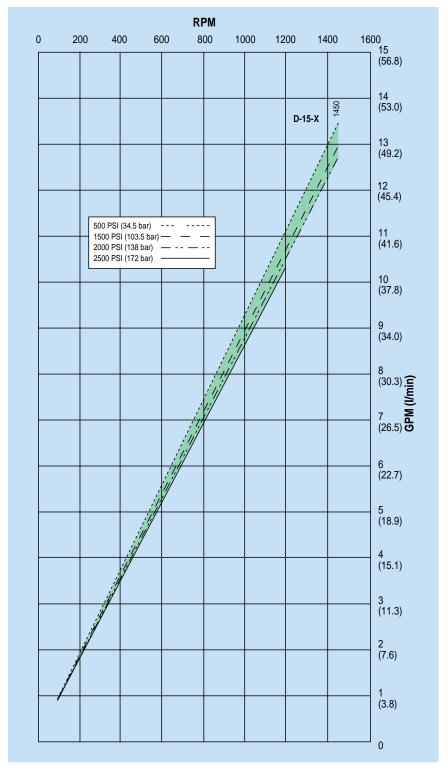
- · Machine tool coolant
- Deep-hole drilling
- · High-speed grinding
- Intensifier pump
- · Propellant packaging
- · Pulp and paper

## for your application.



## **D-15/17 Series Performance**





## **D-15/17 Series Specifications**

Maximum Capacity				
@ Max RPM	psi	(bar)	gpm	I/min
1450	500	(34.5)	13.4	50.7
1450	1500	(103.5)	13.0	49.2
1450	2000	(138)	12.7	48.0
1200	2500	(172)	10.3	38.9
Delivery				
	revs/gal			
	500 psi	1500 psi	2000 psi	2500 psi
	109	112	114	117
	revs/liter			
	34.5 bar	103.5 bar	138 bar	172 bar
	28.8	29.6	30.2	30.9
Max Inlet Pressure	500 psi (34.5 bar)			
Pressure Variable to	2500 psi (172 bar) @ 1200 rpm;			
	2000 psi (138 bar) @ 1450 rpm			
Max Temperature	250°F (121°C) (refer to catalog engineering			
	section, page 94 for temperatures above 160°F)			
Inlet Port	D-15: 1-1/4 inch NPT female			
	G-15: 1-1/4 inch BSPT female			
Discharge Port	D-15: 3/4 inch NPT female			
	G-15: 3/4 inch BSPT female			
Shaft Diameter	1-1/8 inch (28.58 mm)			
Shaft Rotation	Bi-directional			
Bearings	Taper roller bearings			
Oil Capacity	2.2 U.S. quart (2.08 liters)			
	, , ,			



Weight

$$\frac{80 \text{ x rpm}}{63,000} + \frac{\text{gpm x psi}}{1,460 - \left(\frac{\text{psi} - 500}{20}\right)} = \text{electric motor HP}$$

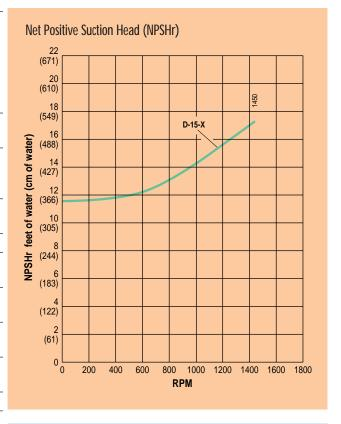
145 lbs (66 kg)

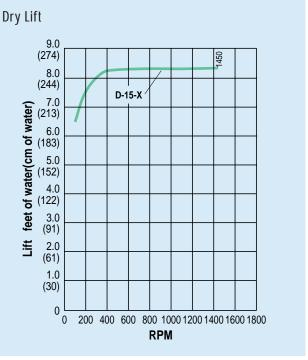
### Calculating Required Kilowatts

$$\frac{80 \text{ x rpm}}{84,428} + \frac{\text{lpm x bar}}{511 - \left(\frac{\text{bar} - 35}{4}\right)} = \text{electric motor KW}$$

#### Calculating Pulley Size

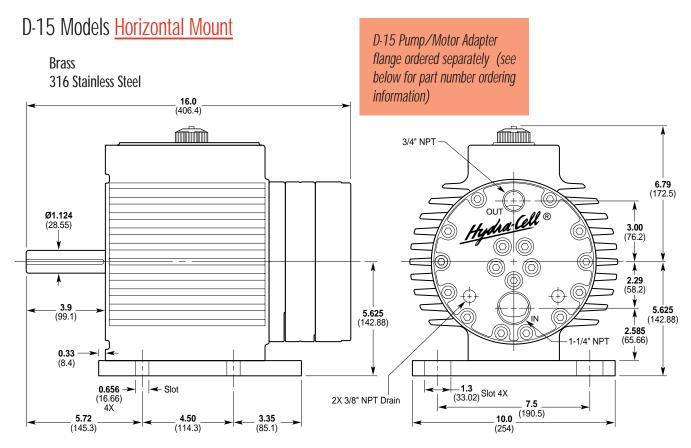
$$\frac{\text{motor pulley OD}}{\text{pump rpm}} = \frac{\text{pump pulley OD}}{\text{motor rpm}}$$



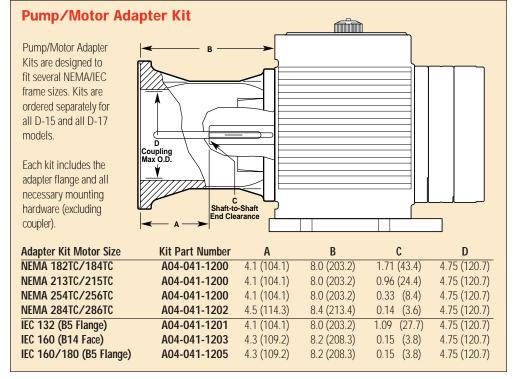


For installation guidelines and other pump selection design considerations, refer to Hydra-Cell catalog pages 92-95.

## **D-15/17 Series Dimensions**



## **D-15/17 Series Accessories**

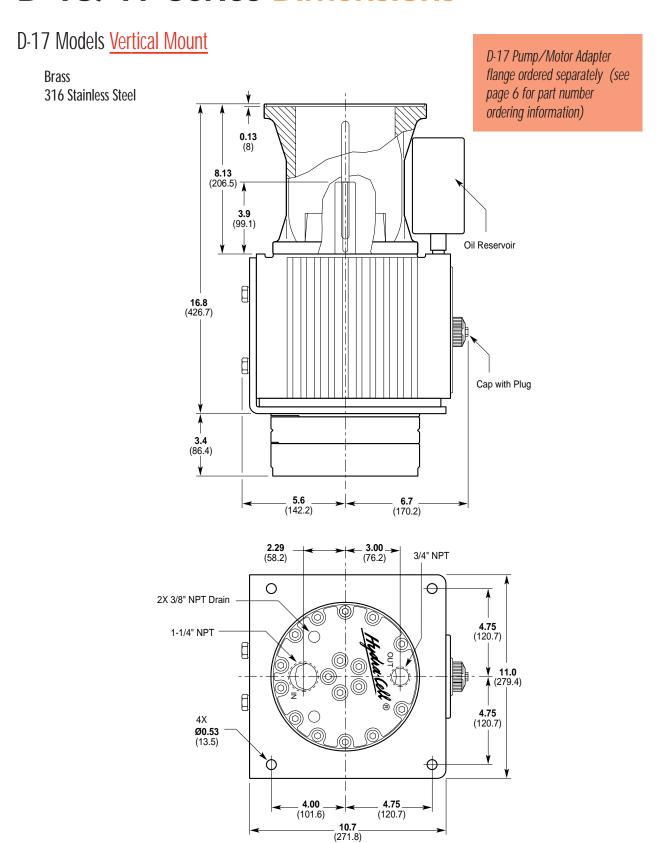


## **Optional Accessories**

Like our other Hydra-Cell pumps, the new D-15/17 can be outfitted with a variety of Wanner accessories to meet your specific application requirements:

- Valves
- Couplers
- Pump repair kits for valves, diaphragms, or complete fluid end.
- · Oil level monitor kit

## **D-15/17 Series Dimensions**



## D-15/17 Series How To Order

### A complete D-15/17 Series Model Number contains 12 digits **Ordering Information** including 8 customer-specified design options: for example D15XABTHFECG. 10 12 X<sup>(1)</sup>

#### **Pump Orientation**

- 5 Horizontal pump<sup>(2)</sup>
- 7 Vertical pump<sup>(2)</sup>

#### **Pumping Head Material**

- **B** Brass
- **S** 316 Stainless Steel

#### Diaphragm & O-ring Material

- G Viton®-XT
- T Buna-N-XS

#### 8 Valve Seat Material

- **D** Carbide
- H 17-4 PH Stainless Steel
- N Nitronic 50

#### Valve Material

- **D** Carbide
- F 17-4 PH Stainless Steel
- N Nitronic 50

#### 10 Valve Springs

- E Elgiloy®
- T Hastelloy® C

#### 11 Valve Spring Retainers

- C Celcon
- M Kynar®
- P Polypropylene
- Y Nylon

#### 12 Hydra-Oil

- A 10W30 standard duty oil
- **B** 40-wt for continuous duty
- Ε 30-wt food-contact oil
- 40-wt high-temperature food-contact oil
- 5W30 cold-temperature severe duty synthetic oil

(1) Both D-15 and D-17 models are equipped with and X Cam configuration which provides a maximum 13.4 gpm (50.7 lmin) flow rate at 1450 rpm.

(2) Both D-15 and D-17 models are available with a pump/motor adapter which is ordered separately. (See page 6 for part number ordering information.)



## Wanner Engineering, Inc.

1204 Chestnut Avenue, Minneapolis, MN 55403 USA

(612) 332-5681 FAX (612) 332-6937 Toll Free FAX (USA only) (800) 332-6812

Email: sales@wannereng.com Website: www.hydra-cell.com

Document Fax Back System: (510) 745-0440



## Wanner International Ltd.

Grange Court, Grange Road

Tongham, Surrey GU10 1DW, England

Tel +44 (0) 1252 781234

FAX Tel +44 (0) 1252 781235 Email: sales@wannerint.com