

SERIES: X-VS

SECTION	7
PAGE	1
ISSUED	2/03
REPLACES	12/01

EXPLOSION PROOF INDUSTRIAL PEDESTAL SUMP PUMPS

APPLICATIONS

Boiler Blow-Down Pits

Hot Water Transfer

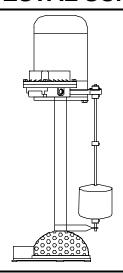
De-Watering

Industrial Wastewater Removal

Pits or Sumps Not Suitable For Submersible Type Pumps

Hazardous Environments (Class I, Group D; Class II, Group F & G)

Adaptable to O.E.M. Applications



FEATURES

- All Bronze Construction Volute, impeller and bases are heat and corrosion resistant cast bronze. Brass column.
- Stainless Steel Shaft and Strainer.
- Heavy Duty Carbon Graphite Shaft Bearings. Pumps 3 ft. and over have an intermediate bearing to eliminate shaft deflection.
- Square D Explosion Proof Float Switch has copper ball and brass rod with adjustable stops.
- · Column Heights from 2 ft. to 6 ft. available.
- Temperatures to 210°F (98°C).

MATERIALS OF CONSTRUCTION					
BRONZE FITTED					
Bronze					
Bronze					
Bronze					
Brass					
Stainless Steel					
Stainless Steel					
Graphite					

MOTOR INFORMATION

1/3 HP, 115Volt, 1Phase, 1750RPM, 60Hz, 56 Frame, NEMA C, Stub Shaft Motor with Ball/Ball Bearing Industrial Type Construction.

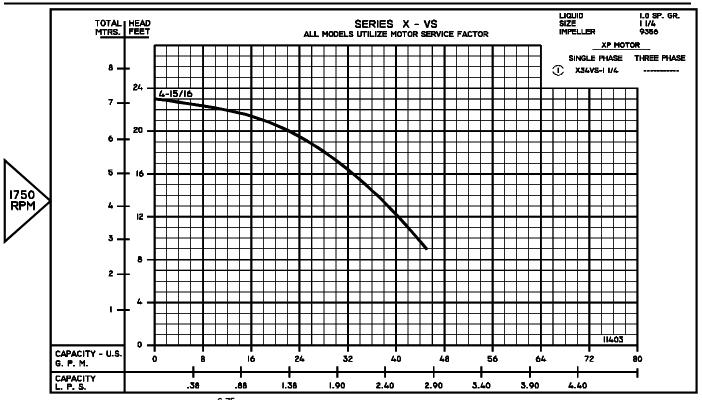
No Overload Protection in the Motor.

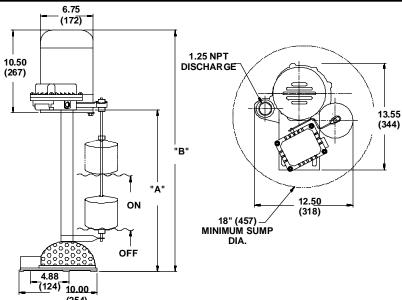
SECTION	7
PAGE	2
ISSUED	2/03
REPLACES	12/01



420 Third Street Piqua, Ohio 45356-0603 Phone: (937) 778-8947 Fax: (937) 773-7157

EXPLOSION PROOF INDUSTRIAL SUMP PUMPS





(201)											
DIMENSIONS											
	Dimensions in Inches (mm)				H.P.	DISCH. SIZE	HEAD in FEET (Meters)				
CATALOG NUMBER *	Catalog Number Suffix *										
	-2 -4			10 (3)			15 (4.5)	20 (6)	22 (6.7)		
Single Phase	Α	В	Α	В		Inches	CAPACITY in G.P.M. (L.P.S.)				
X34VS-1 ¹ / ₄	24.06 (611)	34.56 (878)	48.06 (1221)	58.56 (1487)	1/3	1 ¹ / ₄ "	44 (2.77)	35 (2.20)	23 (1.45)	12 (0.75)	

^{*} All Pump Catalog Numbers also include a suffix number which indicates approximate column height in feet (Dim. A)

