article number 10-13027 pump F9B-5000

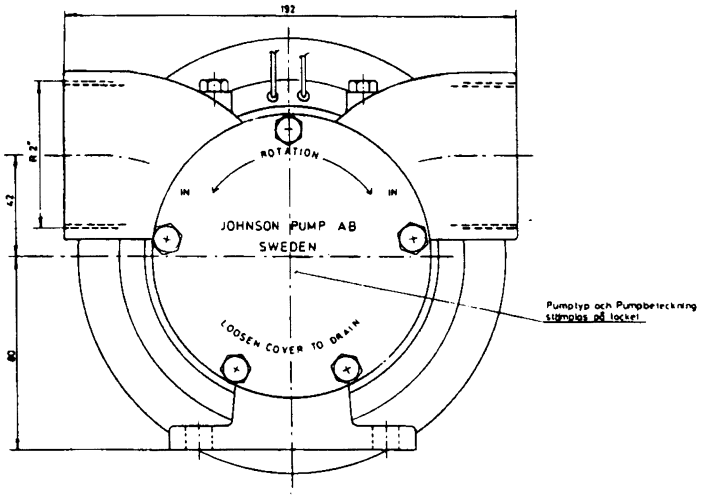

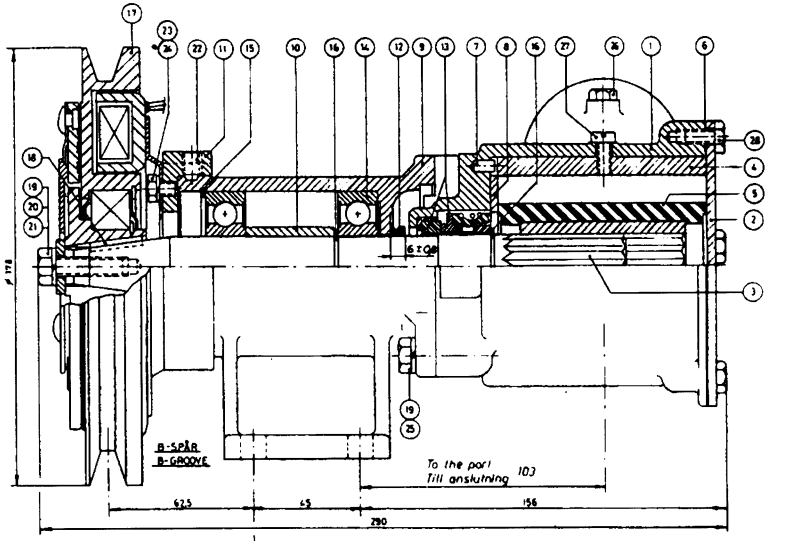

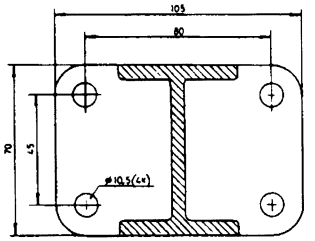

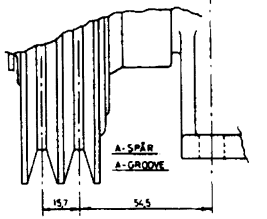

Pos.	Qty.	Description	Beskrivning	Material	Dimension	Drawing no.
29	1	Label	Märkskylt		See drawing	02-35171
28*	5	Screw	Skruv			05-04-46
27	1	Screw	Skruv		See drawing	02-35170
26	2	Plug	Plugg			05-03-122
25	4	Screw	Skruv			05-04-128
24	3	Screw	Skruv			05-04-158
23	3	Washer	Bricka			05-01-115
22	3	Screw	Skruv			05-04-139
21	1	Screw	Skruv			05-04-150
20	1	Washer	Bricka			05-01-529
19	5	Washer	Bricka			05-02-101
18	1	Key	Kil			05-03-121
17	1	Clutch	Koppling		See drawing	02-35170
16*	2	Retaining ring	Låsring			05-34-108
15	1	Retaining ring	Låsring			05-34-118
14	2	Ball bearing	Kullager			05-08-504
13*	1	Mech. seal	Mek. tätning			05-20-118
12	1	V-ring	V-ring			05-19-505
11	1	Retaining ring	Fästring			01-35144-2
10	1	Spacer	Distansring			01-42747
9	1	Pedestal	Lagerfot			01-13020
8	1	Wear plate	Slitbricka			01-42423
7	1	Pin	Stift			01-42426
6*	1	Gasket	Packning			01-42424
5*	1	Impeller	Impeller		See drawing	02-35171
4	1	Cam	Kam		See drawing	02-35171
3	1	Shaft	Axel			01-35138
2	1	End cover	Lock		See drawing	02-35171
1	1	Body	Pumphus		See drawing	02-35171

*Det. no. 24 (3st) to be locked with a tightening moment of 7±1 Nm

*Det. nr. 24 (3st) låses med ett åtdragningsmoment, 7±1 Nm

PUMP NO.	MARK ON ENDCOVER
10-13027-V-60	Pumptyp-no+monthly code
10-13027-61	DWP37612
10-13027-62	DWP37624
10-13027-63	DWP376

NOTE! Label 01-35302-1 is to be placed in centre of endcover 01-46806

Ändr.	Antal	Benämning	Datum	Sign.
5	008	Ändr. 80 nor 05-01-127	930608	AL
4	1	10-13027-61 ...	910317	TE
3	6	10-13027-61 ...	870115	TE
2	5	Åtdragningsmoment 7±1 Nm. Det. nr. 24 bedrad	870115	TE
	1	Namn ändr. ... 171 ...	86-11-17	TE
	1	05-02-46 var 05-04-143	83-10-25	LS
	2	10-13027-61-24 tillkommit	82-02-03	LD
	1	Pumptypbeteckn. ändrad	81-12-21	LD

Johnson Impellerpump
Type F9B-5000

Rev. 81-05-18 AH

10-13027

Deck wash & bilge

JOHNSON PUMP

The product, i.e. concept, design and construction, is the property of Johnson Pump AB