

A COMPLETE, SIMPLE-TO-INSTALL WASTEWATER BASIN PACKAGE DELIVERING AXIAL GRINDING POWER AND PERFORMANCE FOR THE MODERN WASTEWATER STREAM.

# PACKAGE FEATURES & BENEFITS:

- Packaged Savings Bundled together as a single package item for optimal pricing, time-saving ordering and single delivery.
- Efficient Installations The package arrives a factorybuilt basin. Simply set the basin, attach the pump, and connect the panel.
- Proven Performance Equipped with the AGS
   Axial Grinder, this package is built to tackle tough
   wastewater while delivering outstanding curve
   performance.

# **APPLICATIONS:**

- 2" sewage pump replacement
- Residential and small office new construction (wastewater)
- Applications where modern wastewater flushables are creating clogging issues



## PACKAGE MODELS:

Package	Pump Model	Control Panel	Basin Package
AGSPKG1	AGS0511	KS19020	SIM3048LS2
AGSPKG2	AGS0512	KS19020	SIM3048LS2
AGSPKG3	AGS1011	KS19020	SIM3048LS2
AGSPKG4	AGS1012	KS19020	SIM3048LS2
AGSPKG5	AGS2012	KS19020	SIM3048LS2

## AGS SERIES AXIAL GRINDER PUMPS FEATURE:

- **Trusted performance:** Models deliver up to 120' TDH and flow rates of 53 gpm
- **Premium components:** Includes premium Silicon Carbide / Silicone Carbine seals (standard)
- Axial grinder technology: Combined with a semiopen impeller - stainless steel, eight (8) hole cutter plate, three (3) blade cutter- generates up to 4.9 million bites per hour (up to 120' TDH)
- CSA certified
- Built in the USA

## K-SERIES SIMPLEX CONTROL PANEL FEATURES:

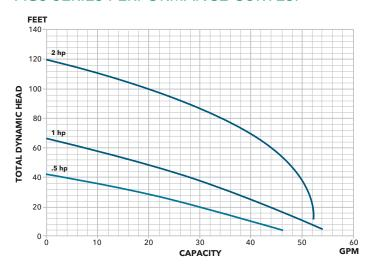
- **Construction:** Rated NEMA 4X Thermoplastic enclosure for both indoor and outdoor use
- Easy installation: Modern panel design, integrated mounting tabs and padlock latch make for an easier installation
- **Flexible:** One panel handles three (3) voltages (120/208/230V)
- UL and CUL Listed

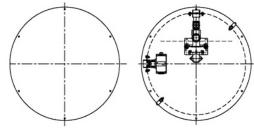
#### FIBERGLASS 30X48 SIMPLEX BASIN FEATURES:

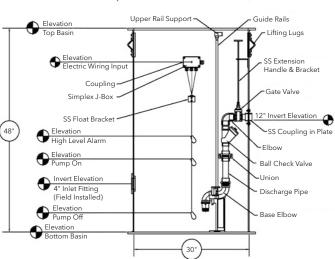
- Hassel-free construction: Completely assembled with guide rails, junction box, base elbow, piping
- ASTM certified, Prop 65 certified
- Built in the USA
- Basin Includes:
  - Conery base elbow disconnects
  - Valves and piping complete
  - True union isolation
  - SS guide rails
  - SS float bracket
  - SS discharge coupling
  - Cast iron inlet hub shipped loose

- SS upper guide rail bracket
- SS lift out chain package(s)
- SS exterior handle bracket
- Basin lifting lugs
- SS nuts, bolts and washers
- PVC discharge piping
- NEMA 4X junction box
- Hatch covers

## AGS SERIES PERFORMANCE CURVES:









Xylem Inc.

Phone: (866) 325-4210 • Fax: (888) 322-5877

www.xylem.com/goulds

Goulds is a registered trademark of Goulds Pumps, Inc. and is used under license. © 2020 Xylem Inc. AGSWWPKGSALES April 2020