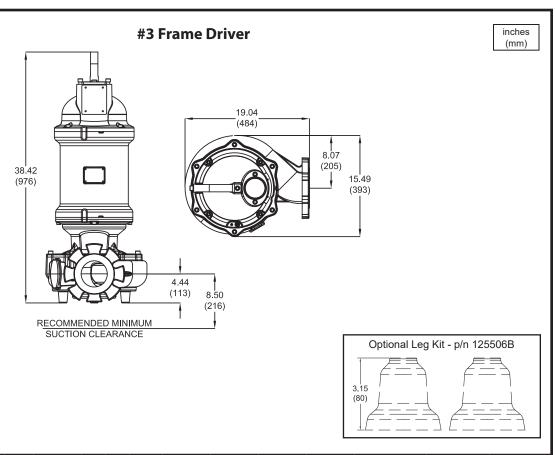
Size 4MM (Mono Vane)

3" Spherical Solids Handling 7365*-411



Demersible Non-Clog Pumps



Model No.	Imp. Dia. inches (mm)	HP	Volt	РН	Hz	RPM	NEMA Start Code	Full Load Amps	S.F.	S.F. Amps	Locked Rotor Amps	Cord P/N ▲	Cord Size
			208					51.8	1.2	59.0	206.6	125498	8/4 - 18/4
7365*-411-1K-30N	8.86 (225)	15	230	3	60	1750	Е	46.9	1.2	54.3	200.0	125498	8/4 - 18/4
			460					23.4	1.2	27.2	103.3	125497	12/4 - 18/4
7365*-411-75-30N	8.86 (225)	15	575	3	60	1750	Е	18.7	1.2	21.7	82.6	125497	12/4 - 18/4
7365*-411-1L-30N	9.45 (240)	20	230	3	60	1750		53.7	1.2	59.0	383.9	125498	8/4 - 18/4
7303 -411-1L-30N	9.45 (240)	20	460]	00	1750	J	26.9	1.2	29.9	303.9	125497	12/4 - 18/4
7365*-411-76-30N	9.45 (240)	20	575	3	60	1750	J	21.5	1.2	23.9	153.5	125497	12/4 - 18/4
7365*-411-62-30N	10.04 (255)	25	460	3	60	1750	G	33.2	1.2	38.9	191.9	125499	8/4 - 18/4
7365*-411-77-30N	10.04 (255)	25	575	3	60	1750	G	26.6	1.2	31.1	153.5	125497	12/4 - 18/4
7365*-411-63-30N	10.83 (275)	30	460	3	60	1750	F	38.9	1.2	45.9	191.9	125499	8/4 - 18/4
7365*-411-78-30N	10.83 (275)	30	575	3	60	1750	F	31.1	1.2	36.7	153.5	125499	8/4 - 18/4

* FOR NON-EXPLOSION PROOF (STANDARD) MODELS, USE FIGURE NUMBER 7365N.

▲ CORD SOLD SEPARATELY. CORD SUFFIX: XF - 50 FEET, XJ - 75 FEET, OR XL - 100 FEET.

- MOISTURE AND TEMPERATURE SENSORS **MUST** BE CONNECTED TO VALIDATE THE CSA LISTING.
- A SPECIAL MOISTURE SENSOR RELAY IS REQUIRED IN THE CONTROL PANEL FOR PROPER OPERATION OF THE MOISTURE SENSORS.CONTACT CP&S FOR INFORMATION CONCERNING MOISTURE SENSING RELAYS FOR CUSTOMER SUPPLIED CONTROL PANELS.
- THESE PUMPS ARE CSA LISTED FOR PUMPING WATER AND WASTEWATER. DO NOT USE TO PUMP FLAMMABLE LIQUIDS. NOT SUITABLE FOR ENVIRONMENTS CONTAINING GASOLINE OR HEXANE.
 INSTALLATIONS SUCH AS DECORATIVE FOUNTAINS OR WATER FEATURES PROVIDED FOR VISUAL ENJOYMENT MUST BE INSTALLED IN ACCORDANCE WITH THE
- 4.) NATIONAL ELECTRIC CODE ANSI/NFPA 70 AND/OR THE AUTHORITY HAVING JURISDICTION. THIS PUMP IS NOT INTENDED FOR USE IN SWIMMING POOLS, RECREATIONAL WATER PARKS, OR INSTALLATIONS IN WHICH HUMAN CONTACT WITH PUMPED MEDIA IS A COMMON OCCURRENCE.
- A NON-SPARKING BREAKAWAY FITTING MUST BE USED TO VALIDATE THE EXPLOSION PROOF LISTING
- WINDING RESISTANCE ± 7.5%. WINDING RESISTANCE MEASURED IN OHMS @ 25°C (BETWEEN LINES) AT MOTOR LEADS.
- 7.) PUMP RATED FOR OPERATION AT ± 10% VOLTAGE AT MOTOR.
- ALL EXPLOSION PROOF PUMPS AND MOTORS ARE CSA EXPLOSION-PROOF TO CLASS I DIVSION 1 GROUPS C&D T4 RATING

CUSTOMER TO SPECIFY IMPELLER DIAMETER WHEN ORDERING.

SECTION 42A PAGE 24 DATE 2/18



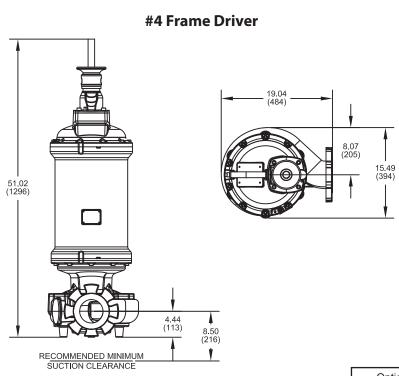


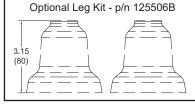
Size 4MM (Mono Vane)

3" Spherical Solids Handling 7365*-411

> inches (mm)

Demersible Non-Clog Pumps





Model No.	Imp. Dia. inches (mm)	НР	Volt	РН	Hz	RPM	NEMA Start Code	Full Load Amps	S.F.	S.F. Amps	Locked Rotor Amps	Cord P/N ▲	Cord Size
7365*-411-16-30N	9.45 (240)	20	208	3	60	1750	G	63.0	1.2	74.6	323.0	138318	6/4 - 18/4
7365*-411-32-30N	10.04 (255)	25	208	3	60	1750	G	77.8	1.2	93.4	359.0	138319	2/4 - 18/4
		25	230					71.4	1.2	82.3		138319	2/4 - 18/4
7005* 444 00 00N	10.83 (275)	30	208	3	60	1750	Е	93.4	1.2	116.9	359.0	138319	2/4 - 18/4
7365*-411-33-30N	10.63 (275)	30	230] 3	00	1750		82.3	1.2	98.7	339.0	138319	2/4 - 18/4
7365*-411-49-30N	11.61 (295)	40	230	3	60	1750	Е	106.0	1.2	126.4	486.0	138319	2/4 - 18/4
7365*-411-64-30N	11.61 (295)	40	460	3	60	1750	Е	53.0	1.2	63.2	243.0	138318	6/4 - 18/4
7365*-411-79-30N	11.61 (295)	40	575	3	60	1750	Е	42.4	1.2	50.6	194.4	138317	8/4 - 18/4

* FOR NON-EXPLOSION PROOF (STANDARD) MODELS, USE FIGURE NUMBER 7365N.

▲ CORD SOLD SEPARATELY. CORD SUFFIX: XF - 50 FEET, XJ - 75 FEET, OR XL - 100 FEET.

- MOISTURE AND TEMPERATURE SENSORS **MUST** BE CONNECTED TO VALIDATE THE CSA LISTING
- A SPECIAL MOISTURE SENSOR RELAY IS REQUIRED IN THE CONTROL PANEL FOR PROPER OPERATION OF THE MOISTURE SENSORS.CONTACT CP&S FOR INFORMATION CONCERNING MOISTURE SENSING RELAYS FOR CUSTOMER SUPPLIED CONTROL PANELS. 2.)
- THESE PUMPS ARE CSA LISTED FOR PUMPING WATER AND WASTEWATER. DO NOT USE TO PUMP FLAMMABLE LIQUIDS. NOT SUITABLE FOR ENVIRONMENTS 3.) CONTAINING GASOLINE OR HEXANE.
- 4.) INSTALLATIONS SUCH AS DECORATIVE FOUNTAINS OR WATER FEATURES PROVIDED FOR VISUAL ENJOYMENT MUST BE INSTALLED IN ACCORDANCE WITH THE NATIONAL ELECTRIC CODE ANSI/NFPA 70 AND/OR THE AUTHORITY HAVING JURISDICTION. THIS PUMP IS NOT INTENDED FOR USE IN SWIMMING POOLS, RECREATIONAL WATER PARKS, OR INSTALLATIONS IN WHICH HUMAN CONTACT WITH PUMPED MEDIA IS A COMMON OCCURRENCE.
- A NON-SPARKING BREAKAWAY FITTING MUST BE USED TO VALIDATE THE EXPLOSION PROOF LISTING
- WINDING RESISTANCE ± 7.5%. WINDING RESISTANCE MEASURED IN OHMS @ 25°C (BETWEEN LINES) AT MOTOR LEADS
- 6.) 7.) PUMP RATED FOR OPERATION AT ± 10% VOLTAGE AT MOTOR.
- ALL EXPLOSION PROOF PUMPS AND MOTORS ARE CSA EXPLOSION-PROOF TO CLASS I DIVSION 1 GROUPS C&D T4 RATING

CUSTOMER TO SPECIFY IMPELLER DIAMETER WHEN ORDERING



PUMPS & SYSTEMS

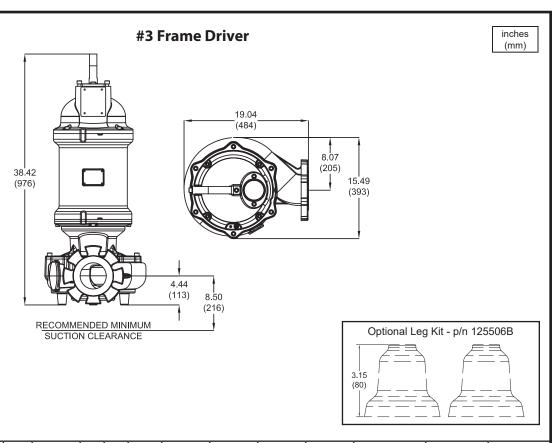
SECTION 42A PAGE 25 DATE 2/18

Size 4MM (Mono Vane)

3" Spherical Solids Handling 7365*-446



Demersible Non-Clog Pumps



Model No.	Imp. Dia. inches (mm)	HP	Volt	РН	Hz	RPM	NEMA Start Code	Full Load Amps	S.F.	S.F. Amps	Locked Rotor Amps	Cord P/N ▲	Cord Size
			208			\Box		24.9	1.2	29.6	137.6	125496	12/4 - 18/4
7365*-446-1H-30N	10.43 (265)	7.5	230	3	60	1150	J	24.0	1.2	27.6	137.0	125496	12/4 - 18/4
			460					12.0	1.2	13.8	68.8	125497	12/4 - 18/4
7365*-446-73-30N	10.43 (265)	7.5	575	3	60	1150	J	9.6	1.2	11.0	55.0	125497	12/4 - 18/4
			208					32.9	1.2	41.0	137.6	125498	8/4 - 18/4
7365*-446-1J-30N	11.22 (285)	10	230	3	60	1150	F	30.2	1.2	35.8	137.0	125498	8/4 - 18/4
			460					15.1	1.2	17.9	68.8	125497	12/4 - 18/4
7365*-446-74-30N	11.22 (285)	10	575	3	60	1150	F	12.1	1.2	14.3	55.0	125497	12/4 - 18/4
			208					47.0	1.2	56.8	249.6	125498	8/4 - 18/4
7365*-446-1K-30N	11.61 (295)	15	230	3	60	1150	Н	44.1	1.2	51.4	248.6	125498	8/4 - 18/4
			460					22.0	1.2	25.7	124.3	125497	12/4 - 18/4
7365*-446-75-30N	11.61 (295)	15	575	3	60	1150	Н	17.6	1.2	20.6	99.4	125497	12/4 - 18/4

* FOR NON-EXPLOSION PROOF (STANDARD) MODELS, USE FIGURE NUMBER 7365N.

▲ CORD SOLD SEPARATELY. CORD SUFFIX: XF - 50 FEET, XJ - 75 FEET, OR XL - 100 FEET.

- MOISTURE AND TEMPERATURE SENSORS **MUST** BE CONNECTED TO VALIDATE THE CSA LISTING.
- A SPECIAL MOISTURE SENSOR RELAY IS REQUIRED IN THE CONTROL PANEL FOR PROPER OPERATION OF THE MOISTURE SENSORS.CONTACT CP&S FOR INFORMATION CONCERNING MOISTURE SENSING RELAYS FOR CUSTOMER SUPPLIED CONTROL PANELS.
- THESE PUMPS ARE CSA LISTED FOR PUMPING WATER AND WASTEWATER. DO NOT USE TO PUMP FLAMMABLE LIQUIDS. NOT SUITABLE FOR ENVIRONMENTS CONTAINING GASOLINE OR HEXANE.
 INSTALLATIONS SUCH AS DECORATIVE FOUNTAINS OR WATER FEATURES PROVIDED FOR VISUAL ENJOYMENT MUST BE INSTALLED IN ACCORDANCE WITH THE
- 4.) NATIONAL ELECTRIC CODE ANSI/NFPA 70 AND/OR THE AUTHORITY HAVING JURISDICTION. THIS PUMP IS NOT INTENDED FOR USE IN SWIMMING POOLS, RECREATIONAL WATER PARKS, OR INSTALLATIONS IN WHICH HUMAN CONTACT WITH PUMPED MEDIA IS A COMMON OCCURRENCE.
- A NON-SPARKING BREAKAWAY FITTING MUST BE USED TO VALIDATE THE EXPLOSION PROOF LISTING
- WINDING RESISTANCE ± 7.5%. WINDING RESISTANCE MEASURED IN OHMS @ 25°C (BETWEEN LINES) AT MOTOR LEADS.
- PUMP RATED FOR OPERATION AT ± 10% VOLTAGE AT MOTOR.
- ALL EXPLOSION PROOF PUMPS AND MOTORS ARE CSA EXPLOSION-PROOF TO CLASS I DIVSION 1 GROUPS C&D T4 RATING

CUSTOMER TO SPECIFY IMPELLER DIAMETER WHEN ORDERING.

SECTION 42A PAGE 26 DATE 2/18

